Nahant (W)



Residential Water Rates:

Last adjusted: July 2021 Next adjustment scheduled: Unknown

Fund: Enterprise

All units \$ 9.92 /HCF

Billing Frequency: Tri-Annually

Residential Sewer Rates:

Last adjusted: July 2021 Next adjustment scheduled: Unknown

Fund: Enterprise

All units \$ 14.08 /HCF

Based on 100% of water usage.

Billing Frequency: Tri-Annually

Annual Cost AWWA Standard for Historical Comparison						
(120 HCF \approx 90,000 gals.)						
Utility	Rate	Change from 2021				
Water	\$1,190.40	0.00%				
Sewer	\$1,689.60	0.00%				
Combined	\$2,880.00	0.00%				

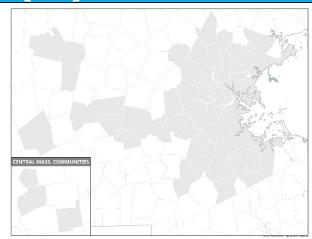
Annual Cost Based on Local, State & Federal Data					
(62.38 HCF - See Appendix C					
for Data & Calc.)					
Water	\$618.82				
Sewer	\$878.32				
Combined	\$1,497.14				

- Nahant receives wholesale wastewater services from the Lynn Water and Sewer Commission.
- Nahant utilizes the debt service exclusion as permitted under General Law 59 Section 21C(n)

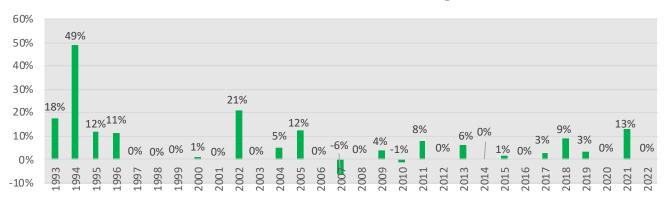
Commercial Water Rates:			Commercial Sewer Rates:			
Same as residential			Same as residential			
Additional 2022 Data by Community						
Does this Community Use Second Meters?	Yes		Does this Community Offer Senior and/or Low Income Discounts?	Yes, Both		
Water System			Sewer System			
MWRA Charges as % of Total Community Water Expenses	25-50%		MWRA Charges as % of Total Community Sewer Expenses	N/A		
Miles of water pipeline replaced/rehabilitated in FY22	1 - 3		Miles of sewer pipeline replaced/rehabilitated in FY22	1 - 3		
Water Capital Needs over Next Five Years	\$0 – 10 million		Sewer Capital Needs over Next Five Years	\$0 – 10 million		
Anticipated Water Capital Spending over Next Five Years	\$100 thousand - \$1 million		Anticipated Sewer Capital Spending over Next Five Years	\$100 thousand - \$1 million		
Stormwater						
Current Funding Source of Stormwater-Related Costs:			Tax Levy (DPW Budget)			

Nahant (W)

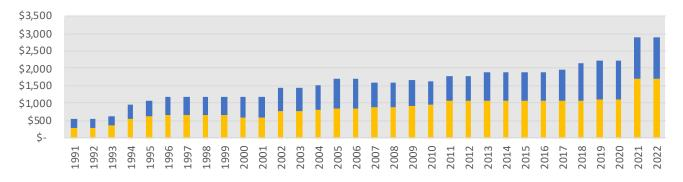
FY 2023 MWRA Assessments					
	FY22	FY23	% Change		
Water	\$533,340	\$578,355	8.40%		
Sewer	N/A	N/A	N/A		
Combined	\$533,340	\$578,355	8.40%		



Combined Rate Increases 1993 through 2022



Combined Water and Sewer Rates 1990 through 2022



Average Household Water Use 2009 through 2022

