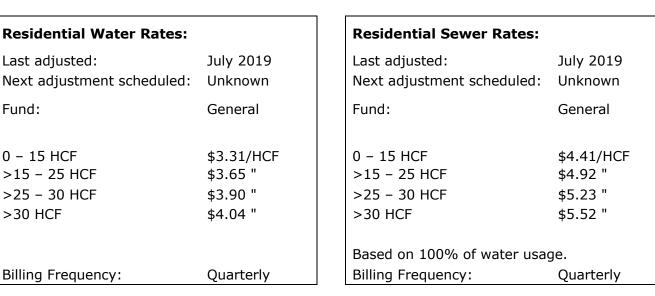
Peabody (partial W)



AWWA Stan	Annual Cost dard for Histor		Annual Cost Based on Local, State & Federal Data			
	(120 HCF ≈ 90,000 gals.)			(65.70 HCF – See Appendix C		
Utility	Rate	Change from 2021		for Data & Calc.)		
Water	\$422.60	0.00%		Water	\$219.41	
Sewer	\$566.00	0.00%		Sewer	\$292.66	
Combined	\$988.60	0.00%		Combined	\$512.07	

• Peabody receives wholesale wastewater service from the South Essex Sewerage District.

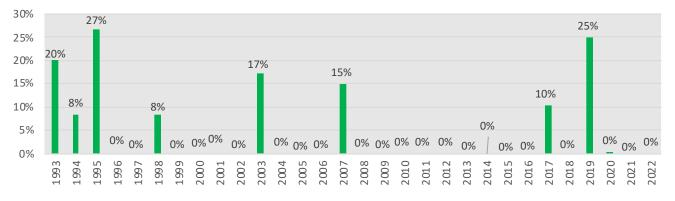
Commercial Water Rates:		Commercial Sewer Rates:								
0-15 HCF \$3.20/HCF >15-150 HCF \$ 3.49 " >150 HCF \$ 3.79 "			0-15 HCF >15 HCF	\$4.14/HCF \$4.56 "						
Additional 2022 Data by Community										
Does this Community Use Second Yes Meters?			Does this Community Offer Senior and/or Low Income Discounts?							
Water System			Sewer System							
MWRA Charges as % of Total Community Water Expenses	No Response		MWRA Charges as % Community Sewer Ex		N/A					
Miles of water pipeline replaced/rehabilitated in FY22	No Response		Miles of sewer pipeline replaced/rehabilitated in FY22		1 - 3					
Water Capital Needs over Next Five Years	\$0 – 10 million		Sewer Capital Needs Years	over Next Five	\$0 – 10 million					
Anticipated Water Capital Spending over Next Five Years	\$5 - 10 million		Anticipated Sewer Ca over Next Five Years	pital Spending	\$5 - 10 million					
Stormwater										
Current F Stormwat		Water/Sewer Rates								

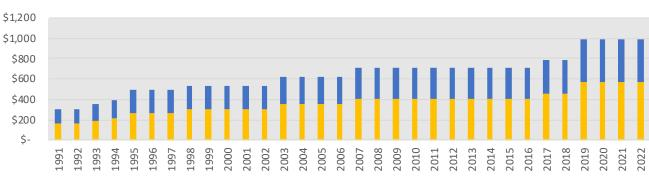
Peabody (partial W)

FY 2023 MWRA Assessments							
	FY22	FY23	% Change				
Water	\$2,297,770	\$3,781,670	64.60%				
Sewer	N/A	N/A	N/A				
Combined	\$2,297,770	\$3,781,670	64.60%				



Combined Rate Increases 1993 through 2022





Combined Water and Sewer Rates 1990 through 2022

Average Household Water Use 2009 through 2022

