Reading (W/S)



Residential Water Rates:

Last adjusted: September

2022

Next adjustment scheduled: September

2023

Fund: Enterprise

Minimum bill: \$21.80

All units \$ 11.41/HCF

Billing Frequency: Quarterly

Residential Sewer Rates:

Last adjusted: September

2022

Next adjustment scheduled: September 2023

Fund: Enterprise

Minimum bill: \$21.80

All units \$ 10.86/HCF

Based on 100% of water usage.

Billing Frequency: Quarterly

Annual Cost				
AWWA Standard for	Historical Comparison			

(120 HCF \approx 90,000 gals.)

Utility	Rate	Change from 2021
Water	\$1,369.20	4.68%
Sewer	\$1,303.20	-0.37%
Combined	\$2,672.40	2.16%

Local, State & Federal Data		
(60.73 HCF - See Appendix C		
for Data & Calc)		

for Data & Calc.)

Water \$693.03

Sewer \$659.62

Combined \$1,352.65

Commercial Water Rates:

Same as residential

Commercial Sewer Rates:

Same as residential

Additional 2022 Data by Community

Does this Community Use Second

Meters?

Does this Community Offer Senior and/or Low Income Discounts?

No

Water System		
MWRA Charges as % of Total Community Water Expenses	0-25%	
Miles of water pipeline replaced/rehabilitated in FY22	Less than 1	
Water Capital Needs over Next Five Years	\$0 - 10 million	
Anticipated Water Capital Spending over Next Five Years	\$5 – 10 million	

MWRA Charges as % of Total
Community Sewer Expenses

Miles of sewer pipeline
replaced/rehabilitated in FY22

Sewer Capital Needs over Next Five
Years

Anticipated Sewer Capital Spending
over Next Five Years

\$1 - 5 million

Stormwater

Current Funding Source of Stormwater-Related Costs:

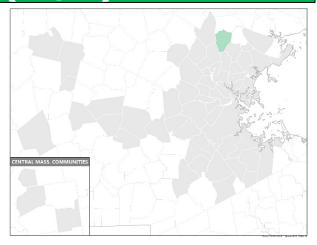
No

Flat Stormwater Fee

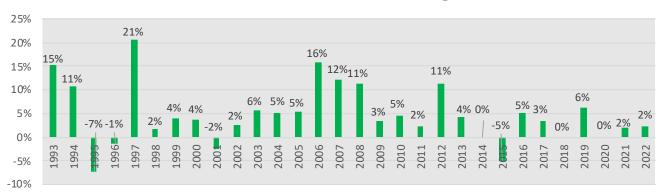
Reading is 1 of 4 MWRA communities that has established a special assessment to fund stormwater-related costs. The residential stormwater fee is \$10 per quarter; \$40 per year. For more information, see Appendix G.

Reading (W/S)

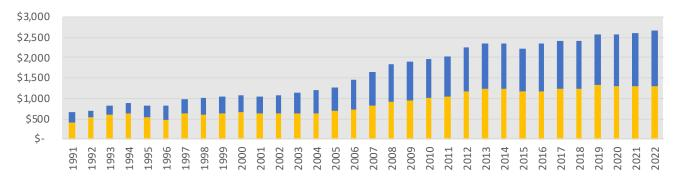
FY 2023 MWRA Assessments				
	FY22	FY23	% Change	
Water	\$2,831,288	\$2,807,828	-0.80%	
Sewer	\$5,376,119	\$5,378,338	0.00%	
Combined	\$8,207,407	\$8,186,166	-0.30%	



Combined Rate Increases 1993 through 2022



Combined Water and Sewer Rates 1990 through 2022



Average Household Water Use 2009 through 2022

