South Hadley (partial W)



Residential Water Rates:

Last adjusted: June 2017 Next adjustment scheduled: Unknown

Fund: Enterprise

\$15.00/family Base charge

unit

All units \$3.92/HCF

Billing Frequency: Quarterly **Residential Sewer Rates:**

Last adjusted: Not applicable Next adjustment scheduled: Not applicable

Fund: Not applicable

Community not sewered.

N/A Billing Frequency:

Annual Cost AWWA Standard for Historical Comparison					
(120 HCF ≈ 90,000 gals.)					
Litility	Pato	Change from 2021			

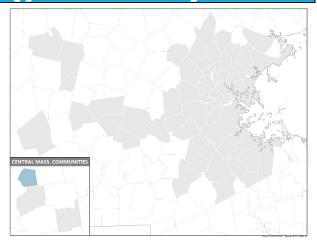
Utility	Rate	Change from 2021
Water	\$530.40	0.00%
Sewer	\$0.00	0.00%
Combined	\$530.40	0.00%

Annual Cost Based on Local, State & Federal Data			
(58.03 HCF – See Appendix C			
for Data & Calc.)			
Water	\$287.52		
Sewer	\$0.00		
Combined	\$287.52		

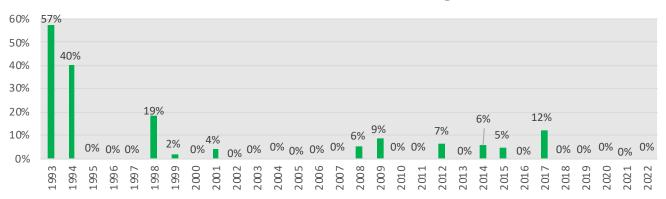
Commercial Water Rates:			Commercial Sewer Rates:		
Same as residential			N/A		
Additional 2022 Data by Community					
Does this Community Use Second Meters?	No		Does this Community Offer Senior and/or Low Income Discounts?	No	
Water System			Sewer System		
MWRA Charges as % of Total Community Water Expenses	25-50%		MWRA Charges as % of Total Community Sewer Expenses	N/A	
Miles of water pipeline replaced/rehabilitated in FY22	Less than 1		Miles of sewer pipeline replaced/rehabilitated in FY22	N/A	
Water Capital Needs over Next Five Years	\$0 – 10 million		Sewer Capital Needs over Next Five Years	N/A	
Anticipated Water Capital Spending over Next Five Years	\$100 thousand - \$1 million		Anticipated Sewer Capital Spending over Next Five Years	N/A	
Stormwater					
Current Funding Source of Stormwater-Related Costs:			N/A		

South Hadley (partial W)

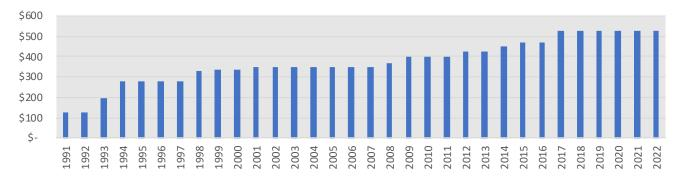
FY 2023 MWRA Assessments					
	FY22	FY23	% Change		
Water	\$803,078	\$814,572	1.40%		
Sewer	N/A	N/A	N/A		
Combined	\$803,078	\$814,572	1.40%		



Combined Rate Increases 1993 through 2022



Combined Water and Sewer Rates 1990 through 2022



Average Household Water Use 2009 through 2022

