Chicopee (W)



Residential Water Rates:

Last adjusted: July 2022 Next adjustment scheduled: Unknown Fund: Enterprise

Minimum charge \$10.00 0 - 10 HCF \$ 4.20/HCF >10 HCF \$ 4.95 "

Billing Frequency: Quarterly

Residential Sewer Rates:

Last adjusted: July 2022 Next adjustment scheduled: Unknown Fund: Enterprise

Minimum charge \$10.00 0 - 10 HCF \$ 6.65/HCF >10 HCF \$ 7.65 "

Based on 100% of water usage, with a summer discount of 30% during the months of June, July, and August.

Billing Frequency: Quarterly

Annual Cost AWWA Standard for Historical Comparison

 $(120 \text{ HCF} \approx 90,000 \text{ gals.})$

	•	· .
Utility	Rate	Change from 2022
Water	\$564.00	0.00%
Sewer	\$809.15	0.00%
Combined	\$1,373.15	0.00%

Annual Cost Based on Local, State & Federal Data

(65.61 HCF - See Appendix C

for Data & Calc.)

Water \$294.79 Sewer \$424.20* **Combined \$719.00**

Commercial Water Rates:

Same as residential with \$2.00 water meter rental charge (5/8" meter)

Commercial Sewer Rates:

Same as residential

Additional 2022 Data by Community

Does this Community Use Second Meters?

Yes

Does this Community Offer Senior and/or Low Income Discounts?

No

Stormwater

Current Funding Source of Stormwater-Related Costs:

Special Assessment/ Fee

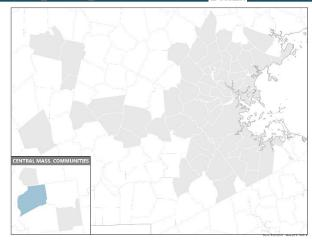
Chicopee is 1 of 4 MWRA communities that has established a special assessment to fund stormwater-related costs. The residential stormwater fee is \$25 per quarter; \$100 per year. For more information, see $\underline{\text{Appendix G}}$.

^{*}Second meter deduction may not be applied.

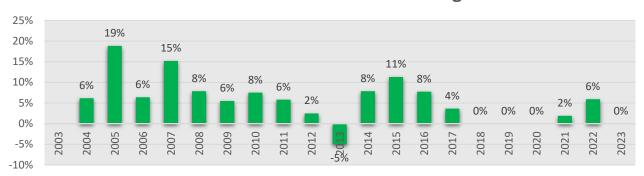
Chicopee (W)



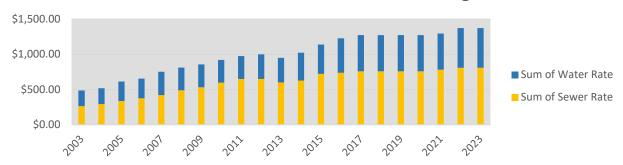
FY 2024 MWRA Assessments			
	FY23	FY24	% Change
Water	\$3,847,836	\$4,037,457	4.90%
Sewer	N/A	N/A	N/A
Combined	\$3,847,836	\$4,037,457	4.90%



Combined Rate increases 2003 through 2023



Combined Water and Sewer Rates 2003 through 2023



Average Household Water Use 2009 through 2023

