# Clinton (W/S)



### **Residential Water Rates:**

Last adjusted: April 2018 Next adjustment

scheduled:

50 - 200 HCF

Unknown

Fund: Enterprise

Minimum charge \$61.86 0 - 10 HCF \$ 0/HCF

10 - 30 HCF \$ 1.42 " 30 - 50 HCF \$ 3.17 "

>200 HCF \$ 3.66 "

Billing Frequency: Quarterly

### **Residential Sewer Rates:**

Last adjusted: April 2018

Next adjustment scheduled: Unknown

Fund: Enterprise

Minimum charge

\$46.39 Sewer bill is calculated as 75% of

water bill.

Billing Frequency: Quarterly

## **Annual Cost AWWA Standard for Historical Comparison**

\$ 3.41 "

 $(120 \text{ HCF} \approx 90,000 \text{ gals.})$ 

Utility	Rate	Change from 2022
Water	\$375.52	0.00%
Sewer	\$281.98	0.00%
Combined	\$657.50	0.00%

## Annual Cost Based on Local, State & Federal Data

(63.05 HCF - See Appendix C

for Data & Calc.)

Water \$190.20 \$142.85\* Sewer

Combined

\$333.05

- Clinton bills according to actual usage bi-annually, and uses the minimum bill listed for the interim bills.
- Chapter 307 of the Acts of 1987 § 8 limits Clinton's MWRA assessment to \$500,000 per year.

Commercial Water Rates:			Commercial Sewer Rates:			
Same as residential			Same as residential			
Additional 2023 Data by Community						
Does this Community Use Second Meters?	Yes, grandfathered accounts		Does this Community Offer Senior and/or Low Income Discounts?	No Response		
Stormwater						

Current Funding Source of Stormwater-Related Costs:

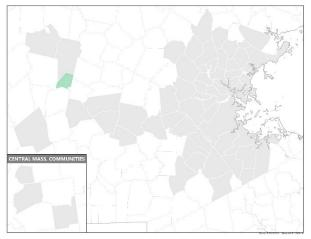
Tax Levy (DPW Budget)

<sup>\*</sup>Second meter deduction may not be applied.

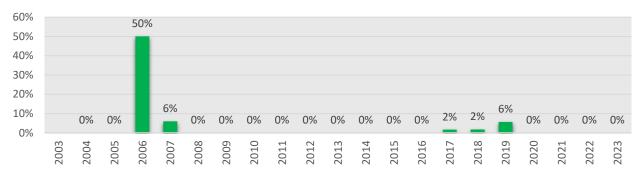
# Clinton (W/S)



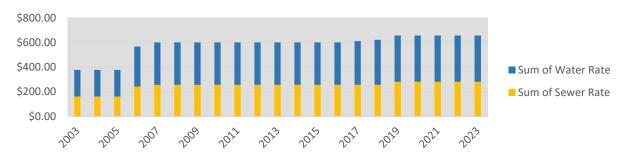
FY 2024 MWRA Assessments					
	FY23	FY24	% Change		
Water	\$0	\$0	0.00%		
Sewer	\$500,000	\$500,000	0.00%		
Combined	\$500,000	\$500,000	0.00%		



# **Combined Rate increases 2003 through 2023**



## **Combined Water and Sewer Rates 2003 through 2023**



# Average Household Water Use 2009 through 2023

