Holbrook (S)



Residential Water Rates:

Last adjusted: July 2022 Next adjustment scheduled: Unknown

Fund: Enterprise

Base charge (%" meter) \$50.00 0 - 20 HCF \$ 8.55/HCF >20 HCF \$ 11.12"

Billing Frequency: Quarterly

Residential Sewer Rates:

Last adjusted: July 2022 Next adjustment scheduled: Unknown

Fund: Enterprise

Base charge (%" meter) \$50.00 0 - 20 HCF \$ 6.60/

0 - 20 HCF \$ 6.60/HCF >20 HCF \$ 10.04"

Based on 100% of water usage.

Quarterly (2

Billing Frequency: estimated

bills)

Annual Cost					
AWWA Standard for Historical Comparison					

(120 HCF \approx 90,000 gals.)

Utility	Rate	Change from 2022
Water	\$1,128.80	10.02%
Sewer	\$929.60	17.37%
Combined	\$2,058.40	13.22%

Stormwater-Related Costs:

Annual Cost Based on Local, State & Federal Data

(53.26 HCF – See Appendix C

for Data & Calc.)

Water \$455.35 Sewer \$351.50

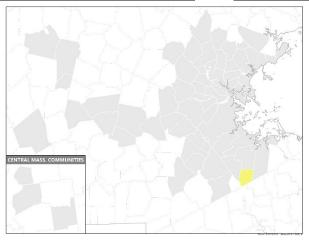
Combined \$806.84

Commercial Water Rates:			Commercial Sewer Rates:			
All units	\$ 6.83/HCF		All units \$	6.80/HCF		
Additional 2023 Data by Community						
Does this Community Use Second No Meters?			Does this Community Offer Senior and/or Low Income Discounts?			
Stormwater						
Current Funding Source of		Special Assessment/ Fee				

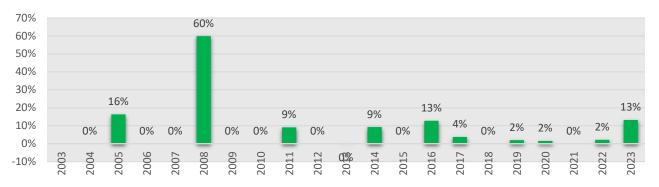
Holbrook (S)



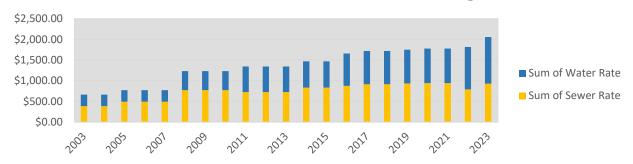
FY 2024 MWRA Assessments					
	FY23	FY24	% Change		
Water	N/A	N/A	N/A		
Sewer	\$1,936,897	\$2,028,551	4.70%		
Combined	\$1,936,897	\$2,028,551	4.70%		



Combined Rate increases 2003 through 2023



Combined Water and Sewer Rates 2003 through 2023



Average Household Water Use 2009 through 2023

