Ashland (S/ partial W)



Residential Water Rates:

Last adjusted: July 2022 Next adjustment scheduled: Unknown

Fund: Enterprise

Base charge per bill \$ 16.00 0 - 10 HCF \$ 3.18/HCF 10 - 40 HCF \$ 3.63 " 40 - 90 HCF \$ 5.40 " >90 HCF \$ 6.69 "

Billing Frequency: Quarterly

Residential Sewer Rates:

Last adjusted: July 2018 Next adjustment scheduled: Unknown

Fund: Enterprise

Base charge per bill \$ 16.00

Based on 100% of water usage.

Billing Frequency: Quarterly

Annual Cost AWWA Standard for Historical Comparison

(120 HCF \approx 90,000 gals.)

Utility	Rate	Change from 2022
Water	\$481.60	0.00%
Sewer	\$1,649.60	0.00%
Combined	\$2,131.20	0.00%

Annual Cost Based on Local, State & Federal Data

(64.76 HCF - See Appendix C

for Data & Calc.)

Water \$281.09 Sewer \$900.03* Combined \$1,181.11

In December of 2020, the MWRA Board of Directors approved Ashland's entry into the MWRA water system.

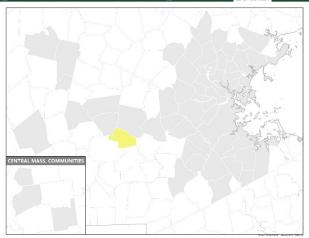
Commercial Water Rates:	Commercial Sewer Rates:				
Same as residential	Same as residential				
Additional 2023 Data by Community					
Does this Community Use Second Yes Meters?	Does this Community Offer Senior and/or Low Income Discounts? Yes, Both				
Stormwater					
Current Funding Source of Stormwater-Related Costs:	Water/Sewer Rates				

^{*}Second meter deduction may not be applied.

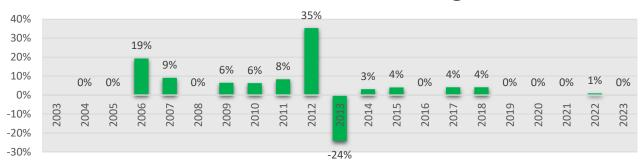
Ashland (S/ partial W)



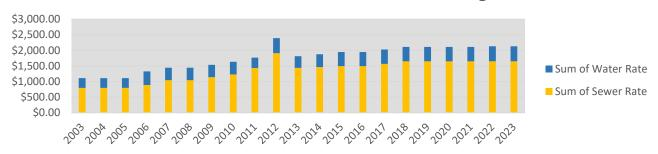
F	FY 2024 MWRA Assessments				
	FY23	FY24	% Change		
Water	N/A	N/A	N/A		
Sewer	\$2,886,179	\$2,924,453	1.3%		
Combined	\$2,886,179	\$2,924,453	1.3%		



Combined Rate increases 2003 through 2023



Combined Water and Sewer Rates 2003 through 2023



Average Household Water Use 2009 through 2023

