Lynnfield – Lynnfield Water District (W)



\$388.06

Residential Water Rates:

September Last adjusted: 2022 Next adjustment scheduled: Unknown

Fund: General

Base charge (includes 0 -

20 HCF):

\$85.00/bill

20 - 100 HCF \$ 4.16/HCF \$ 4.64 " >100 HCF

Billing Frequency: Semi-Annually

Residential Sewer Rates:

Last adjusted: Not applicable Next adjustment scheduled: Not applicable Fund: Not applicable

Community not sewered.

Annual Cost AWWA Standard for Historical Comparison

(120 HCF ≈ 90,000 gals.)				
Utility	Rate	Change from 2022		
Water	\$502.80	0.00%		
Sewer	\$0.00	0.00%		
Combined	\$502.80	0.00%		

Annual Cost Based on Local, State & Federal Data				
(92.42 HCF – See Appendix C				
for Data & Calc.)				
Water	\$388.06			
Sewer	\$0.00			

Combined

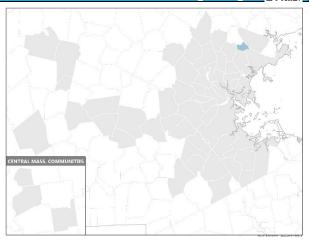
- Lynnfield has a 10% discount for water service for all customers if bill is paid within 20 days.
- A portion of the water district's budget is raised via the property tax.

Commercial Water Rates:		Commercial Sewer Rates:		
Base charge (incluides 10 HCF): \$42.50 >10-50 HCF \$4.16/HCF		N/A		
>50 HCF	\$ 4.64/HCF	N/A		
Additional 2023 Data by Community				
Does this Community Use Second Meters?	No	Does this Community Offer Senior and/or Low Income Discounts?		
Stormwater				
Current Funding Source of Stormwater-Related Costs:		N/A		

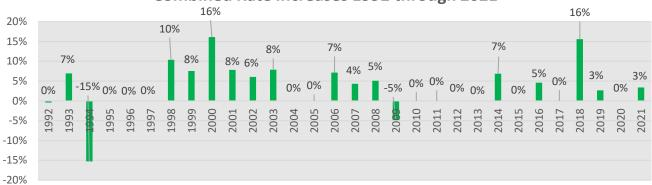
Lynnfield – Lynnfield Water District (W)



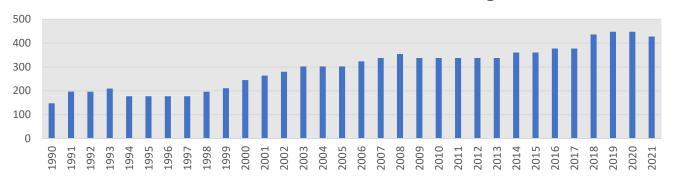
FY 2024 MWRA Assessments				
	FY23	FY24	% Change	
Water	\$865,543	\$945,917	9.30%	
Sewer	N/A	N/A	N/A	
Combined	\$865,543	\$945,917	9.30%	



Combined Rate Increases 1992 through 2021



Combined Water and Sewer Rates 1990 through 2021



Average Household Water Use 2010 through 2021

