Marblehead (W)



Residential Water Rates:

July 2023 Last adjusted: Next adjustment scheduled: July 2024

Fund: Enterprise

Administrative Charge \$28.75/bill 0 - 30 HCF \$ 6.80/HCF >30 HCF \$ 9.75 "

Billing Frequency: Quarterly **Residential Sewer Rates:**

Last adjusted: July 2023 Next adjustment scheduled: July 2024

Fund: Enterprise

Administrative Charge \$27.00/bill 0 - 30 HCF \$ 11.00/HCF >30 HCF \$ 11.00 "

Based on 100% of water usage.

Billing Frequency: Quarterly

Annual Cost AWWA Standard for Historical Comparison					
(120 HCF ≈ 90,000 gals.)					
Utility	Rate	Change from 2022			
Water	\$931.00	1.86%			

711 1771 Standard 101 111Storical Companison					
(120 HCF \approx 90,000 gals.)					
Utility	Rate	Change from 2022			
Water	\$931.00	1.86%			
Sewer	\$1,428.00	0.71%			
Combined	\$2,359.00	1.16%			

Annual Cost Based on Local, State & Federal Data				
(84.66 HCF - See Appendix C				
for Data & Calc.)				
Water	\$690.67			
Sewer	\$1,039.24*			
Combined	\$1,729.91			

- Marblehead is a member of the South Essex Sewerage District.
- Sewer deduct meters are utilized in Marblehead, reducing total sewerage bills on average by 20%.

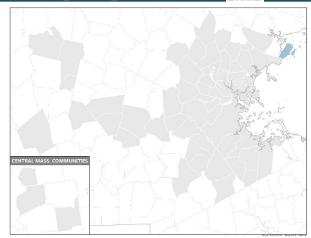
Commercial Water Rates:	Commercial Sewer Rates:				
Same as residential	Same as residential				
Additional 2023 Data by Community					
Does this Community Use Second Yes	Does this Community Offer Senior and/or Low Income Discounts?				
Stormwater					
Current Funding Source of Stormwater-Related Costs:	Tax Levy (Drain Dept. Budget)				

^{*}Second meter deduction may not be applied.

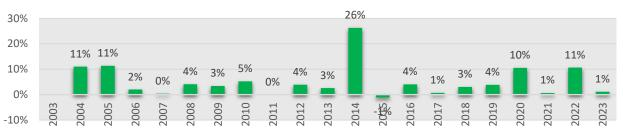
Marblehead (W)



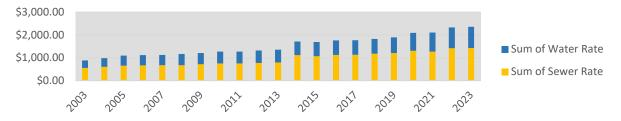
F	FY 2024 MWRA Assessments			
	FY23	FY24	% Change	
Water	\$2,941,372	\$3,130,039	6.40%	
Sewer	N/A	N/A	N/A	
Combined	\$2,941,372	\$3,130,039	6.40%	



Combined Rate increases 2003 through 2023



Combined Water and Sewer Rates 2003 through 2023



Average Household Water Use 2009 through 2023

