Medford (W/S)



Residential Water Rates:

Last adjusted: July 2023 Next adjustment scheduled: July 2024

Fund: Enterprise

0 - 8 HCF \$ 6.97/HCF 8-16 HCF \$ 7.45 " >16 HCF \$ 7.94 "

Billing Frequency: Bi-Monthly

Residential Sewer Rates:

Last adjusted: July 2023 Next adjustment scheduled: July 2024

Fund: Enterprise

0 - 8 HCF \$ 10.39/HCF 8-16 HCF \$ 11.11 " >16 HCF \$ 11.83 "

Based on 100% of water usage.

Billing Frequency: Bi-Monthly

Annual Cost				
AWWA Standard for Historical	Comparison			

(120 HCF \approx 90,000 gals.)

Utility	Rate	Change from 2022
Water	\$882.72	9.01%
Sewer	\$1,315.92	8.98%
Combined	\$2,198.64	8.99%

Annual Cost Based on Local, State & Federal Data

(51.51 HCF - See Appendix C

for Data & Calc.)

Water \$360.73 Sewer \$537.75* Combined \$898.48

Commercial Water Rates:			Commercial Sewer Rates:		
All units	\$ 7.94/HCF		All units \$ 11.83/HCF		
Additional 2023 Data by Community					
Does this Communit Meters?	y Use Second Yes		Does this Community and/or Low Income D		
Stormwater					
Current Funding Source of Stormwater-Related Costs:			Operating Budget / Tax Levy		

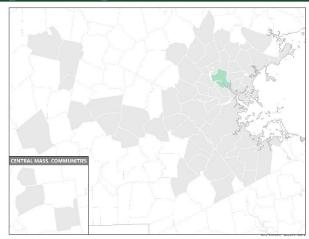
^{*}Second meter deduction may not be applied.

- Stormwater is funded through Medford's annual operating budget and, less frequently, via special assessment. The operating budget is typically the largest source of funding.
- Tax exempt properties and residential units with 5 units or more are billed at the commercial and industrial flat rate of \$5.74/HCF for water and \$8.57/HCF for sewer.
- 2nd meter (irrigation) rate is \$6.31/HCF for all residential units with city irrigation meter.

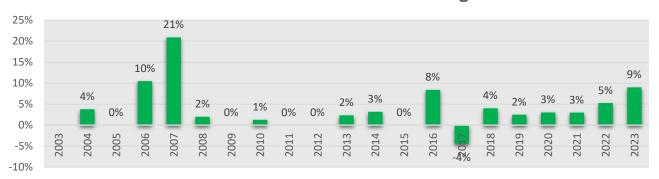
Medford (W/S)



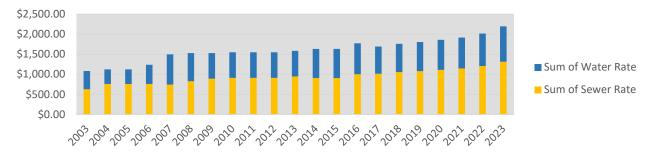
FY 2024 MWRA Assessments						
	FY23	FY24	% Change			
Water	\$7,666,268	\$7,823,249	2.00%			
Sewer	\$13,036,799	\$13,530,297	3.80%			
Combined	\$20,703,067	\$21,353,546	3.10%			



Combined Rate increases 2003 through 2023



Combined Water and Sewer Rates 2003 through 2023



Average Household Water Use 2009 through 2023

