Peabody (partial W)



Residential Water Rates:

Last adjusted: July 2023 Next adjustment scheduled: Unknown

Fund: General

0 - 15 HCF \$3.97/HCF 15 - 25 HCF \$4.56 " 25 - 30 HCF \$5.17 " >30 HCF \$5.45 "

Billing Frequency: Quarterly

Residential Sewer Rates:

Last adjusted: July 2023 Next adjustment scheduled: Unknown

Fund: General

0 - 15 HCF \$5.73/HCF 15 - 25 HCF \$6.64 " 25 - 30 HCF \$7.45 " >30 HCF \$8.00 "

Based on 100% of water usage.

Billing Frequency: Quarterly

Annual Cost AWWA Standard for Historical Comparison

(120 HCF \approx 90,000 gals.)

Utility	Rate	Change from 2022
Water	\$524.00	23.99%
Sewer	\$758.40	33.99%
Combined	\$1,282.40	29.72%

Annual Cost Based on Local, State & Federal Data

(88.05 HCF - See Appendix C

for Data & Calc.)

Water \$366.10 Sewer \$530.04* Combined \$896.15

• Peabody receives wholesale wastewater service from the South Essex Sewerage District.

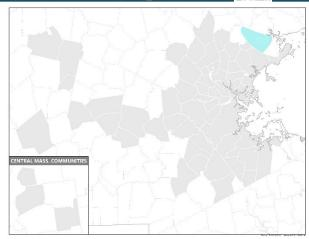
Commercial Water Rates:			Commercial Sewer Rates:				
0-15 HCF	\$4.99/HCF		0-15 HCF \$6.94/HCF				
>16-150 HCF	50 HCF \$ 5.68 "		>16-30 HCF \$4.56 "				
>150 HCF	\$ 6.72 "		>30 HCF \$9.09 "				
Additional 2023 Data by Community							
Does this Community Use Second Yes Meters?			Does this Community Offer Senior and/or Low Income Discounts?				
Stormwater							
Current Funding Source of Stormwater-Related Costs:			Water/Sewer Rates				

^{*}Second meter deduction may not be applied.

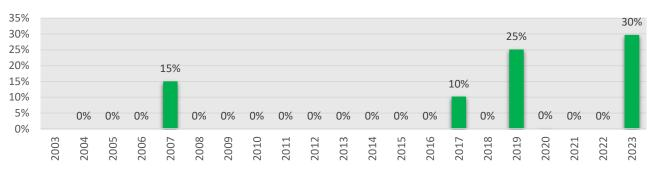
Peabody (partial W)



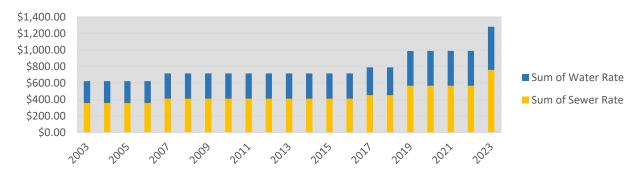
FY 2024 MWRA Assessments					
	FY23	FY24	% Change		
Water	\$3,781,670	\$3,952,791	4.50%		
Sewer	N/A	N/A	N/A		
Combined	\$3,781,670	\$3,952,791	4.50%		



Combined Rate increases 2003 through 2023



Combined Water and Sewer Rates 2003 through 2023



Average Household Water Use 2009 through 2023

