# Randolph (S)



**Residential Water Rates:** 

Last adjusted: July 2023 Next adjustment scheduled: July 2024

Fund: Enterprise

\$25.00 Base charge: 0 - 25 HCF \$ 4.76/HCF \$ 6.05 " >25 HCF

Billing Frequency: Quarterly **Residential Sewer Rates:** 

Last adjusted: July 2023 Next adjustment scheduled: July 2024

Fund: Enterprise

\$12.50 Base charge: 0 - 25 HCF \$ 7.97/HCF \$ 13.68 " >25 HCF

Based on 100% of water usage.

Billing Frequency: Quarterly

**Annual Cost AWWA Standard for Historical Comparison** 

(120 HCF  $\approx$  90,000 gals.)

Utility	Rate	Change from 2022
Water	\$697.00	1.66%
Sewer	\$1,120.60	1.95%
Combined	\$1,817.60	1.84%

**Annual Cost Based on** Local, State & Federal Data

(61.92 HCF - See Appendix C

for Data & Calc.)

Water \$394.75 Sewer \$677.32 Combined \$1,072.07

**Commercial Water Rates: Commercial Sewer Rates:** 

Same as residential Same as residential

**Additional 2023 Data by Community** 

Does this Community Use Second Does this Community Offer Senior

No Yes, Senior Meters? and/or Low Income Discounts?

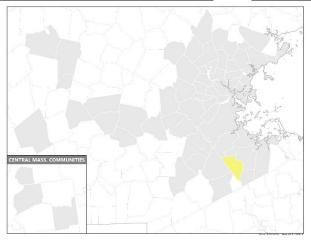
**Stormwater** 

Current Funding Source of Tax Levy (DPW Budget) Stormwater-Related Costs:

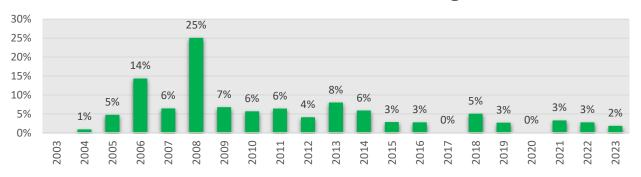
## Randolph (S)



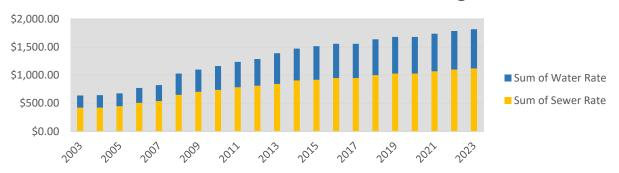
FY 2024 MWRA Assessments			
	FY23	FY24	% Change
Water	N/A	N/A	N/A
Sewer	\$6,940,976	\$7,144,574	2.90%
Combined	\$6,940,976	\$7,144,574	2.90%



### **Combined Rate increases 2003 through 2023**



#### **Combined Water and Sewer Rates 2003 through 2023**



### Average Household Water Use 2009 through 2023

