Saugus (W)



Residential Water Rates:

Last adjusted: July 2023 Next adjustment scheduled: Unknown

Fund: Enterprise

Minimum Charge (20 HCF) \$105.65 20 - 30 HCF \$ 5.63/HCF 30 - 60 HCF \$ 7.55 " 60 - 100 HCF \$ 9.43 " 100 - 200 HCF \$ 10.51 " 200 - 500 HCF \$ 11.79 " 500 - 1,000 HCF \$12.68 " >1,000 HCF \$13.05 "

Billing Frequency: Semi-Annually

Residential Sewer Rates:

Last adjusted: July 2023 Next adjustment scheduled: Unknown

Fund: Enterprise

Minimum Charge (20 HCF) \$99.98 20 - 30 HCF \$ 3.67/HCF 30 - 60 HCF \$ 5.00 " \$ 7.00 " 60 - 100 HCF 100 - 200 HCF \$ 8.66 " 200 - 500 HCF \$ 10.33 " 500 - 1,000 HCF \$11.49 " \$11.99 " >1,000 HCF

Based on 100% of water usage.

Billing Frequency: Semi-Annually

Annual Cost AWWA Standard for Historical Comparison

(120 HCF \approx 90,000 gals.)

Utility	Rate	Change from 2022
Water	\$776.90	5.01%
Sewer	\$573.16	3.02%
Combined	\$1,350.06	4.16%

Stormwater-Related Costs:

Annual Cost Based on Local, State & Federal Data

(73.19 HCF - See Appendix C

for Data & Calc.)

Water \$423.47 Sewer \$339.10* Combined \$762.56

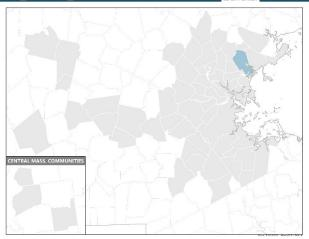
Commercial Water Rates:	Commercial Sewer Rates:			
Same as residential	Same as residential			
Additional 2023 Data by Community				
Does this Community Use Second Yes	Does this Community Offer Senior and/or Low Income Discounts?			
Stormwater				
Current Funding Source of	Tax Levy (DPW Budget)			

^{*}Second meter deduction may not be applied.

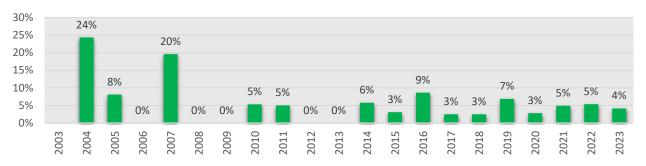
Saugus (W)



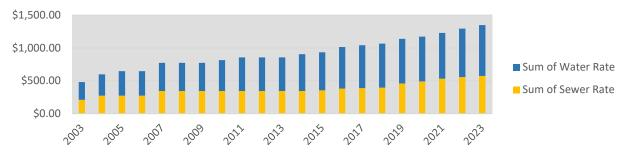
FY 2024 MWRA Assessments				
	FY23	FY24	% Change	
Water	\$5,020,868	\$5,446,924	8.50%	
Sewer	N/A	N/A	N/A	
Combined	\$5,020,868	\$5,446,924	8.50%	



Combined Rate increases 2003 through 2023



Combined Water and Sewer Rates 2003 through 2023



Average Household Water Use 2009 through 2023

