# Southborough (W)



**Residential Water Rates:** 

Last adjusted: June 2023
Next adjustment scheduled: June 2024
Fund: Enterprise
Fund

Base charge (%" meter) \$37.94 0 - 10 HCF \$ 2.00/HCF 10 - 25 HCF \$ 4.69 " 25 - 50 HCF \$ 7.37 " >50 HCF \$ 10.75 " Billing Frequency: Quarterly **Residential Sewer Rates:** 

Last adjusted: Not applicable Next adjustment scheduled: Not applicable

Fund: Not applicable

Community not sewered.

Billing Frequency: N/A

Annual Cost AWWA Standard for Historical Comparison			
(120 HCF ≈ 90,000 gals.)			

 Utility
 Rate
 Change from 2022

 Water
 \$606.96
 6.62%

 Sewer
 \$0.00
 0.00%

 Combined
 \$606.96
 6.62%

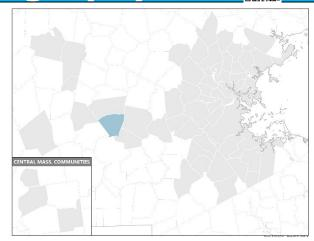
Annual Cost Based on Local, State & Federal Data				
(92.89 HCF – See Appendix C				
for Data & Calc	.)			
Water	\$479.82			
Sewer	\$0.00			
Combined	\$479.82			

Commercial Water Rates:	Commercial Sewer Rates:			
Same as residential	N/A			
Additional 2023 Data by Community				
Does this Community Use Second No Meters?	Does this Community Offer Senior and/or Low Income Discounts?  Yes, Senior			
Stormwater				
Current Funding Source of Stormwater-Related Costs:	Tax Levy (DPW Budget)			

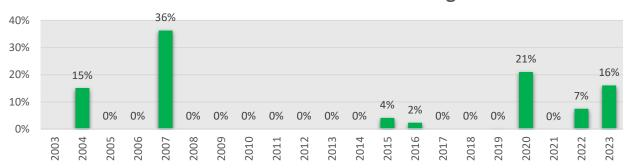
# Southborough (W)



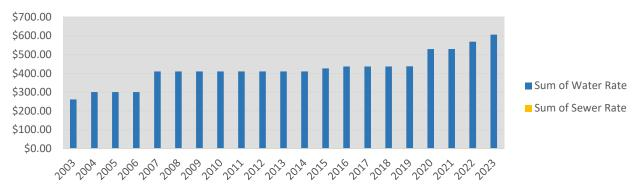
FY 2024 MWRA Assessments				
	FY23	FY24	% Change	
Water	\$984,014	\$1,202,081	22.2%	
Sewer	N/A	N/A	N/A	
Combined	\$984,014	\$1,202,081	22.2%	



### Combined Rate increases 2003 through 2023



#### **Combined Water and Sewer Rates 2003 through 2023**



### Average Household Water Use 2009 through 2023

