# Swampscott (W)



#### **Residential Water Rates:**

Residential Water Rates:		Residential Sewer Rates:		
Last adjusted: Next adjustment scheduled:	July 2023 July 2024	Last adjusted: Next adjustment schedu	July 2023 led: July 2024	
Fund:	Enterprise	Fund:	Enterprise	
Base Charge 0 - 25 HCF 25 - 250 HCF >250 HCF	\$14.35/bill \$ 7.70/HCF \$ 7.98 " \$ 8.20 "	Base Charge 0 - 25 HCF 25 - 250 HCF >250 HCF	\$21.53/bill \$ 6.04/HCF \$ 6.83 " \$ 7.56 "	
		Based on 100% of water usage.		
Billing Frequency:	Quarterly	Billing Frequency:	Quarterly	

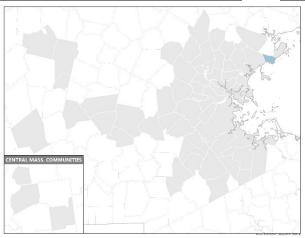
Annual Cost AWWA Standard for Historical Comparison		Annual Cost Based on Local, State & Federal Data		
(120 HCF ≈ 90,000 gals.)		(77.43 HCF – See Appendix C		
Utility	Rate	Change from 2022	for Data & Calc.)	
Water	\$987.00	2.51%	Water	\$653.65
Sewer	\$826.72	2.55%	Sewer	\$547.70*
Combined	\$1,813.72	2.53%	Combined	\$1,201.35

Commercial Water Rates:	Commercial Sewer Rates:					
Same as residential	Same as residential					
Additional 2023 Data by Community						
Does this Community Use Second Yes Meters?	Does this Community Offer Senior and/or Low Income Discounts? No					
Stormwater						
Current Funding Source of Stormwater-Related Costs:	Tax Rate					

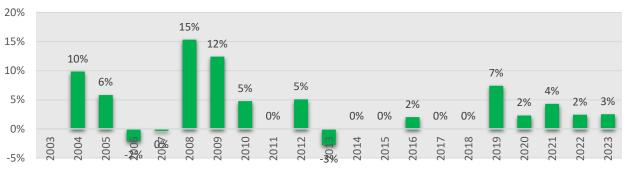
\*Second meter deduction may not be applied.

## Swampscott (W)

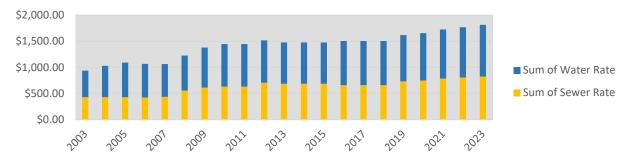
FY 2024 MWRA Assessments					
	FY23	FY24	% Change		
Water	\$2,552,649	\$2,610,031	2.20%		
Sewer	N/A	N/A	N/A		
Combined	\$2,552,649	\$2,610,031	2.20%		



### Combined Rate increases 2003 through 2023



### Combined Water and Sewer Rates 2003 through 2023



Average Household Water Use 2009 through 2023

