Watertown (W/S)



Residential Water Rates:

Last adjusted: July 2023 Next adjustment scheduled: July 2024

Fund: Enterprise

Base charge (%") \$ 8.81/bill 0 - 25 HCF \$ 5.49/HCF 25 - 50 HCF \$ 8.55 " 50 - 250 \$ 11.56 " >250 HCF \$ 15.08 "

Billing Frequency: Quarterly

Residential Sewer Rates:

Last adjusted: July 2023 Next adjustment scheduled: July 2024

Fund: Enterprise

0 - 25 HCF \$ 11.07/HCF 25 - 50 HCF \$ 14.45 " 50 - 250 \$ 16.14 " >250 HCF \$ 19.76 "

Based on 100% of water usage.

Billing Frequency: Quarterly

Annual Cost
AWWA Standard for Historical Comparison

(120 HCF \approx 90,000 gals.)

Utility	Rate	Change from 2022
Water	\$720.00	16.50%
Sewer	\$1,396.00	15.07%
Combined	\$2,116.00	15.55%

Annual Cost Based on Local, State & Federal Data

(55.27 HCF - See Appendix C

for Data & Calc.)

Water \$303.44 Sewer \$611.86*

Combined \$915.30

Commercial Water Rates:		Commercial Sewer Rates:	
Same as residential		Same as residential	

Additional 2023 Data by Community

Does this Community Use Second

Yes

Does this Community Offer Senior

and/or Low Income Discounts?

Yes, Low

Income

Stormwater

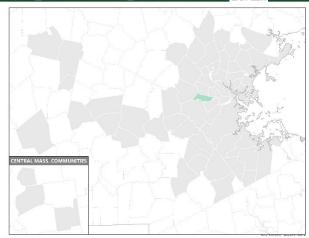
Current Funding Source of Stormwater-Related Costs: Water/Sewer Rates

^{*}Second meter deduction may not be applied.

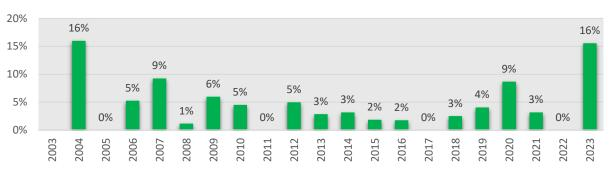
Watertown (W/S)



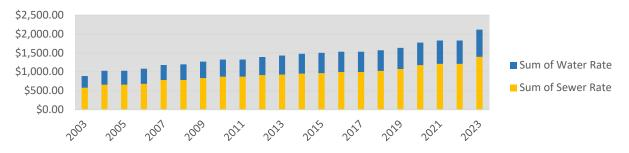
FY 2024 MWRA Assessments				
	FY23	FY24	% Change	
Water	\$4,147,401	\$4,202,656	1.30%	
Sewer	\$6,800,255	\$7,004,552	3.00%	
Combined	\$10,947,656	\$11,207,208	2.40%	



Combined Rate increases 2003 through 2023



Combined Water and Sewer Rates 2003 through 2023



Average Household Water Use 2009 through 2023

