Westwood (S/ partial W)



Residential Water Rates:

Last adjusted: July 2023 Next adjustment scheduled: July 2024

Fund: Enterprise

Minimum charge per bill

includes first 3 HCF (%" \$9.31

meter)

>3 - 14 HCF \$ 5.10/HCF >14 - 225 HCF \$ 8.28 " >25 HCF \$ 10.73 "

Billing Frequency: Monthly

Residential Sewer Rates:

Last adjusted: July 2022 Next adjustment scheduled: unknown

Fund: Enterprise

Base charge (%" meter) \$15.00/quarter

0 - 25 HCF \$ 6.25/HCF >25 - 70 HCF \$ 9.28 " >70 HCF \$16.61 "

Billing Frequency: Quarterly

Annual Cost
AWWA Standard for Historical Comparison

(120 HCF \approx 90,000 gals.)

Utility	Rate	Change from 2022
Water	\$723.72	5.46%
Sewer	\$870.60	0%
Combined	\$1,594.32	2.40%

Annual Cost Based on Local, State & Federal Data

(77.40 HCF - See Appendix C

for Data & Calc.)

Water \$506.44 Sewer \$543.73*

Combined \$1,050.16

Commercial Water Rates:

0 – 25 HCF \$5.10/HCF

>25 HCF \$ 8.28 "

Commercial Sewer Rates:

Same as residential

Additional 2022 Data by Community

Does this Community Use Second

Meters?

Yes

Does this Community Offer Senior and/or Low Income Discounts?

No

Stormwater

Current Funding Source of Stormwater-Related Costs:

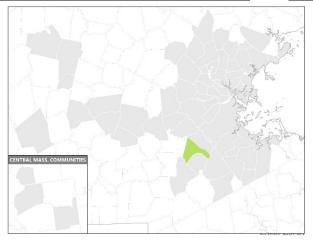
Tax Levy (DPW Budget)

^{*}Second meter deduction may not be applied.

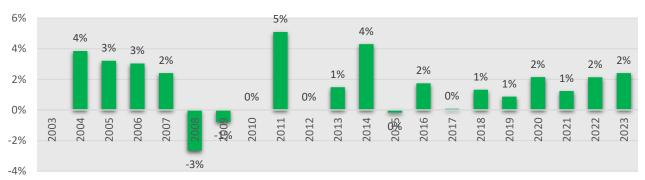
Westwood (S/ partial W)



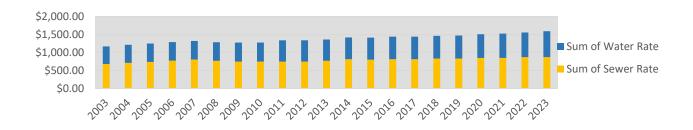
FY 2024 MWRA Assessments			
	FY23	FY24	% Change
Water	\$256,078	\$670,890	162.00%
Sewer	\$3,274,618	\$3,249,150	-0.80%
Combined	\$3,530,696	\$3,920,040	11.02%



Combined Rate increases 2003 through 2023



Combined Water and Sewer Rates 2003 through 2023



Average Household Water Use 2009 through 2023

