Wilmington (S/partial W)



Residential Water Rates:

Last adjusted: November

2023

Next adjustment scheduled: Unknown

Fund: Special Revenue

0 – 10 HCF \$4.51/HCF

10 – 20 HCF \$5.04 " 20 – 30 HCF \$6.05 "

>30 HCF \$8.07 "

Billing Frequency: Quarterly

Residential Sewer Rates:

Last adjusted: November

2023

Next adjustment scheduled: Unknown

Fund: Special

Revenue

All units \$6.17/HCF

Based on 100% of water usage.

Billing Frequency: Quarterly

Annual Cost
AWWA Standard for Historical Comparison

(120 HCF \approx 90,000 gals.)

Utility	Rate	Change from 2022
Water	\$624.00	0.00%
Sewer	\$740.40	0.00%
Combined	\$1,364.40	0.00%

Annual Cost Based on				
Local, State & Federal Data				

(80.58 HCF - See Appendix C

for Data & Calc.)

Water \$385.49 Sewer \$497.16

Combined \$882.65

Commercial Water Rates:

0 - 50 HCF \$4.93/HCF >50 - 200 HCF \$5.31 "

>200 HCF \$5.81 "

Commercial Sewer Rates:

All units \$7.38/HCF

Additional 2023 Data by Community

Does this Community Use Second

Meters?

No

Does this Community Offer Senior and/or Low Income Discounts?

No

Stormwater

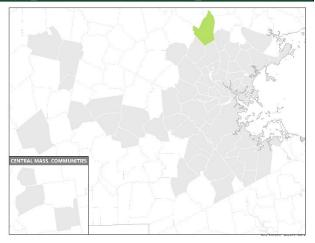
Current Funding Source of Stormwater-Related Costs:

Operating Budget / Tax Levy

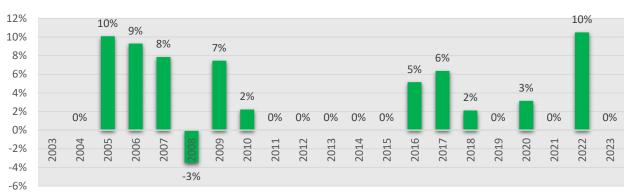
Wilmington (S/partial W)



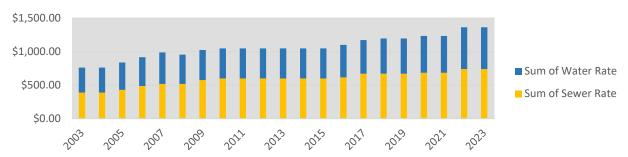
FY 2024 MWRA Assessments			
	FY23	FY24	% Change
Water	\$716,510	\$1,145,370	59.90%
Sewer	\$3,230,781	\$3,173,321	-1.80%
Combined	\$3,947,291	\$4,318,691	9.40%



Combined Rate increases 2003 through 2023



Combined Water and Sewer Rates 2003 through 2023



Average Household Water Use 2009 through 2023

