Woburn (S/ partial W)



Residential Water Rates:

Last adjusted: July 2021 Next adjustment scheduled: Unknown

Fund: Enterprise

Flat rate of \$189.62 per bill

Billing Frequency: Semi-Annually

Residential Sewer Rates:

Last adjusted: July 2021 Next adjustment scheduled: Unknown

Fund: Enterprise

Flat rate of \$147.50 per bill

Billing Frequency: Semi-Annually

Annual Cost AWWA Standard for Historical Comparison

(120 HCF \approx 90,000 gals.)

ı			
	Utility	Rate	Change from 2022
	Water	\$379.24	0.00%
	Sewer	\$295.00	0.00%
	Combined	\$674.24	0.00%

Annual Cost Based on Local, State & Federal Data

(117.78 HCF - See Appendix C

for Data & Calc.)

Water \$379.24 Sewer \$295.00

Combined \$674.24

Commercial Water Rates:

All units \$ 8.51/HCF

Commercial Minimum: \$143.75

Commercial Sewer Rates:

All units 177% of water bill

Additional 2023 Data by Community

Does this Community Use Second

Meters?

No

Does this Community Offer Senior and/or Low Income Discounts?

Yes, Senior

Stormwater

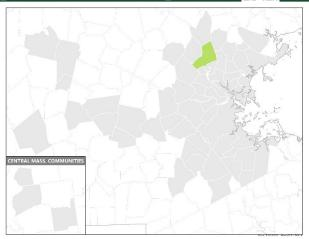
Current Funding Source of Stormwater-Related Costs:

Tax Levy (DPW Budget)

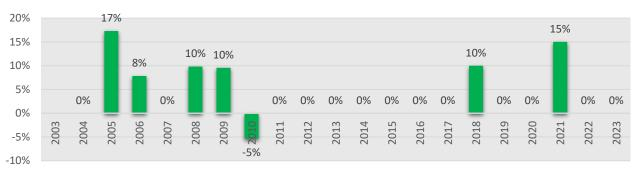
Woburn (S/ partial W)



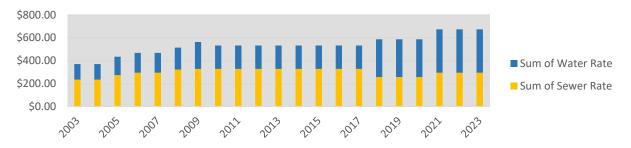
F	FY 2024 MWRA Assessments			
	FY23	FY24	% Change	
Water	\$5,385,782	\$5,851,127	8.60%	
Sewer	\$9,810,353	\$10,478,117	6.80%	
Combined	\$15,196,135	\$16,329,244	7.50%	



Combined Rate increases 2003 through 2023



Combined Water and Sewer Rates 2003 through 2023



Average Household Water Use 2009 through 2023

